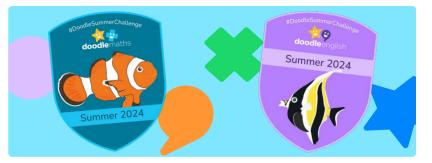


### The Doodle Summer Challenge

1st of July - 31st of August

#### Earn a pin badge and certificate!

Between the 1st of July -31st of
August, Doodle are running two exciting
aquatic-themed Summer Challenges
— the DoodleMaths Challenge and
DoodleEnglish Challenge!



Both Challenges are designed to encourage a few minutes of daily Doodling, keeping your child engaged over the summer and boosting their skills. Plus, they can **earn exclusive rewards** by taking part!

#### How to take part

#### 1 Create and/or link your account

If you haven't already, create and/or link a parent account to your child's school account. To find out how, see the reverse of this flyer or visit <a href="help.doodlelearning.com">help.doodlelearning.com</a> and search 'how to link account'.

#### 2 Register for the Challenge

From the 1st of July, visit <u>parents.doodlelearning.com</u> and press Register for the Challenge next to your child's name for one of both Challenges.\*

The last day to register for and begin the Challenge is the 18th of August.

#### 3 Doodle 'little and often'

Once you've registered, encourage your child to earn 750 stars (or 600 if they were born on or after 01/09/16) and use DoodleMaths and/or DoodleEnglish for 14 days\* between the 1st of July - 31st of August.

\*These 14 days don't need to be in a row. A day of use is defined as completing at least one exercise between 00:01 and 23:59.

#### 4 Claim your pin badge and certificate!

Once they've reached their target, claim their rewards by visiting parents.doodlelearning.com and press Claim reward. The last chance to do this is midnight on the 31st of August. Your child's rewards will be sent to their school once the Challenge has come to an end.



Tag us and use the hashtag #DoodleSummerChallenge

For more information, please visit <u>doodlelearning.</u> <u>com/challenge.</u>

Any questions? Please visit help.doodlelearning.com and press on the green circle icon to chat to our team.

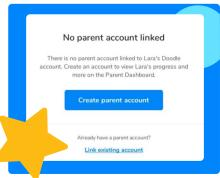
# How to create and/or link a parent account to your child's school account

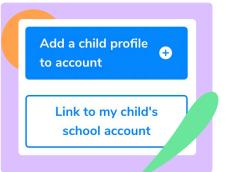
Creating a parent account is really important (and really easy!) to do. By doing so, you'll be able to enter the Summer Challenge and and claim their rewards by visiting <u>parents.doodlelearning.com</u>, our online parent hub.

# How to create and/or link a parent account via the Doodle apps

- 1 Log in to any of the Doodle apps using the username and password provided by your child's school. If you're not sure what these are, please contact your child's school rather than creating a new account for them.
- 2 From the Learning Zone, click on the arrow icon in the top left-hand corner of the screen
- 3 Select **Settings** and press **Parent details**
- 4 If you're new to Doodle, choose **Create parent account.** If you already have a Doodle account, click on **Link existing account.**
- 5 Enter your details to link your email address to your child's account







## How to create and/or link a parent account via the Parent Dashboard

- 1 Visit parents.doodlelearning.com
- 2 If you're new to Doodle, click on **Create account** and follow the instructions. After you've done this, log in to <u>parents.doodlelearning.com</u>. If you already have a parent account, log in to <u>parents.doodlelearning.com</u>.
- 3 Once you've logged in, hover over My account and select Child details
- 4 Click on Link to my child's school account and enter the username and password provided by your child's school. If you're not sure what these are, please contact your child's school rather than creating a new account for them.



\*The Challenge available will depend on your school's Doodle subscription. If you'd like to join both Challenges but your school does not subscribe to DoodleMaths or DoodleEnglish, a home subscription can be taken out in the subject you're not subscribed to. To receive 2 FREE weeks of a home subscription, please visit doodlelearning.com/challenge-offer.

